MATRIX 220TM

CONTACT





The Matrix 220 imager is the most compact image based barcode reader for top performance with the highest flexibility. It is the ideal imager reader for Electronics, Automotive, Packaging and Document Handling applications.

The Matrix 220 imager is designed for superior performance thanks to a 1.2 MPixel high resolution sensor and a new multicore image processing platform.

The innovative lighting solutions with an integrated flexible illumination system makes the Matrix 220 imager perfect for reading barcodes marked with DPM (Direct Part Marking). The Matrix 220 offers in a single model the polarized and diffused light options resulting in optimal illumination on any type of surface. The white, red and blue lights and the high powered illuminators models are capable of solving a huge variety of applications with the best performance. The electronic focus control allows easy remote job changing during assembly line reconfiguration with extreme reading flexibility.

The Matrix 220 imager has the best ease of use because of the green and red spot lights, the X-Press™ button, the intuitive HMI and the DL.CODE™ configuration software, which has been improved with the Automatic Setup mode for a quick and easy code reading.

ESD and Anti-YAG protection are available as front cover accessories to enhance the product flexibility reducing the number of models and simplifying the stock management.

The IP65 and IP67 industrial grade rating, the operating temperature range from -10 to 50 °C/14 to 122 °F and the new flexible cables guarantee the best quality and robustness in the Manufacturing Industry applications. The Matrix 220 imager offers cost-effective communication options with Power over Ethernet (PoE) connectivity and onboard PROFINET IO and ETHERNET/IP industrial fieldbus.

With its outstanding performance, the Matrix 220 imager delivers a high performance/price ratio offer in the Datalogic portfolio.

HIGHLIGHTS

- · Ultra-compact dimensions and rotating connectors for easy integration and installation in tight spaces
- Industrial grade electronic focus on all models for extreme reading flexibility
- New All-In-One DPM illuminator. Red and blue-light polarizing filter and diffused illuminator on one model for many applications needs and strong DPM reading performances
- Top performing High Power Illuminators models for challenging high speed applications
- New multicore image processing platform excellent for high speed applications capable of reading up to 2 mils code resolution
- Hardware Acceleration to speed up algorithms and improve decoding capabilities
- Power over Ethernet option, onboard PROFINET IO and ETHERNET/IP for industrial connectivity
- Extreme industrial grade IP65 and IP67 ratings for harsh environments, -10 to 50 °C/14 to 122 °F operating temperature, new flexible cables suitable for robotic arms applications
- ESD and Anti-YAG protection as front cover accessory for extreme flexibility and optimized stock

APPLICATIONS

Electronics

- Track and trace PCB board manufacturing
- Electronic components (e.g. chip)
- Electronic products tracking
- DPM barcode reading (on plastic, glass, metal)

Automotive

- · DPM code validation after marking
- · Work-in-progress control
- Parts and assemblies traceability
 Packaging
- · Primary packaging barcode reading
- Package traceability
- Food & Beverage

Document Handling

• High speed applications

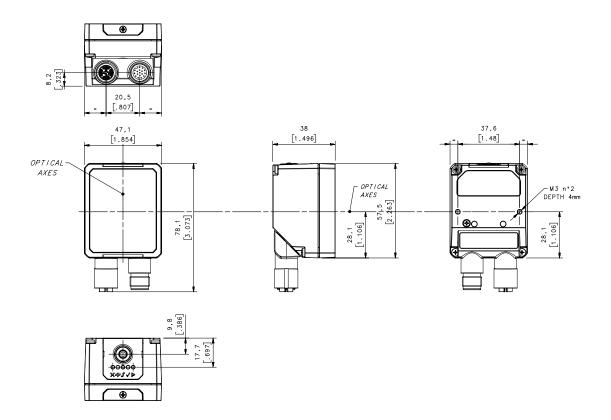
TECHNICAL DATA

	Standard Model	Direct Part Marking Model				
Dimensions	78mm x 47mm x 38mm (3.07 x 1.85 x 1.50 in) Connector at 0° 57mm x 47mm x 58mm (2.63 x 1.85 x 2.30 in) Connector at 90°					
Weight	173 gr (6,1 oz)					
Case Material	Aluminium case and plastic protective window cover					
Operating Temperature	-10 to 50°C (14 to 122 °F)					
Storage Temperature	-20 to 70 °C (-4 to 158 °F)					
Protection Class	IP65, IP67					
ESD Safe	YES, available as front cover accessory					
YAG Laser Protection	YES, available as front cover accessory					
ESD Safe and YAG Laser Protection	YES, available as front cover accessory					
Flexible Cables	YES, available as accessories					
Power Supply	All models except PoE: 10 VDC to 30 VDC PoE models: 48 VDC					
Max Power Consumption	All models except PoE: 4,2 Watt (10 VDC to 30 VDC) PoE models: 4,8 Watt (48 VDC)					
Sensor	Image resolution 1280 x 960 (1.2 megapixel) - 1/3" CMOS glob	oal shutter				
Frame Rate	45 frames/s					
Optical Focus Control	Electronic focus control					
Optical Models/Viewing Angles	7 mm (38,3°), 12 mm (24,1°)					
Reading Range	STD-W & STD-W HP Minimum: 40 mm Maximum: 400 mm (7 mm lens), 600 mm (12 mm lens)	DPM-R & DPM-B Minimum: 40 mm Maximum: 300 mm DPM-R HP Minimum: 40 mm Maximum: 400 mm (7 mm lens), 600 mm (12 mm lens)				
Illumination	White light White high power light	Red light with polarizer and diffuser Red high power light with polarizer Blue light with polarizer and diffuser				
Aiming System	2 Red Aimer LEDs					
Polarizing Filter	NO	YES embedded				
Readable Symbologies	1D Codes: all standard 1 dimensional symbologies 2D Codes: Data Matrix, QR Code, Micro QR, Maxicode, Aztec, D Postal Codes: Royal Mail, Japan Post, Planet, Postnet and mar					
Code Quality Metrics	1D CQ Standard: ISO/IEC 15416 2D CQ Standard: ISO/IEC 16022/18004, ISO/IEC 29158 (AIM-DPM), ISO/IEC 15415					
Embedded Communication Interfaces	All models except PoE: - Ethernet 10/100 Mbit/s: TCP/IP, UDP, FTP and Fieldbus PROF - Serial RS-232/RS422FD up to 115.2 Kbit/s + Serial Aux RS-2 PoE models: - Ethernet 10/100 Mbit/s PoE Mode A and Mode B: TCP/IP, UDP, FTP and Fieldbus PROFINET IO, Ethernet IP, Modit	32				
	- Serial Aux RS-232					
Reader Networking	Datalogic ID-NET™					
Connectivity Modes	Pass Through, Master/Slave, Ethernet point to point					
Digital Inputs	All models except PoE: 2 inputs opto-coupled and polarity inse	ensitive				
vigitat inputa	PoE models: 1 input opto-coupled and polarity insensitive					
Digital Outputs	3 Outputs (not available on PoE models): Configurable NPN, PNP, PP short-circuit protected Using CBX the first 2 outputs are opto-coupled					
User Interface	X-PRESS™ Human Machine Interface Beeper, Push Button, 7 LEDs (Status, Communication , Trigger, Good Read, Ready, Power on, Network) Green spot and Red spot LEDs Web Monitoring Interface					
Device Programming	DL.CODE™ Windows-based software (programming via Ethernet or Serial Interface) with Javascript output formatter Host Mode programming X-PRESS™					

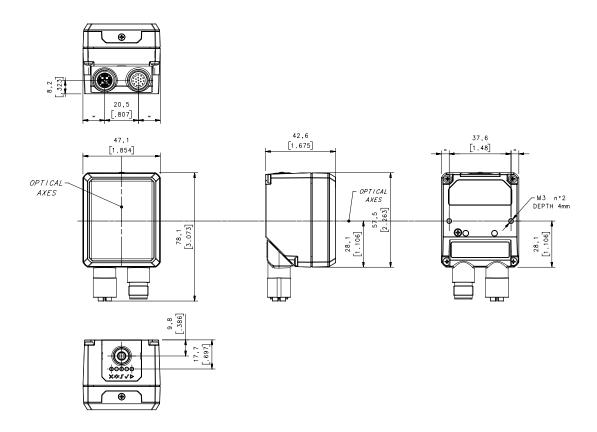


Dimensions in mm

MATRIX 220 - STRAIGHT CONNECTORS



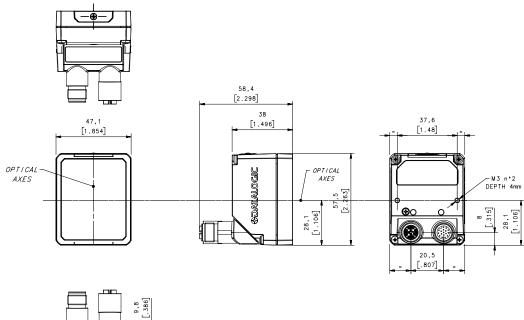
MATRIX 220 - STRAIGHT CONNECTORS & ESD/YAG COVER

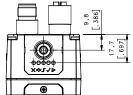


DIMENSIONS

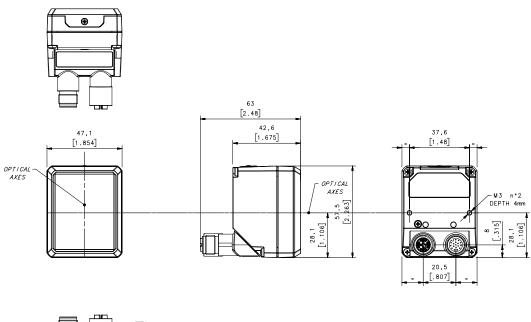
Dimensions in mm

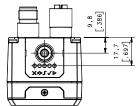
MATRIX 220 - 90° CONNECTORS





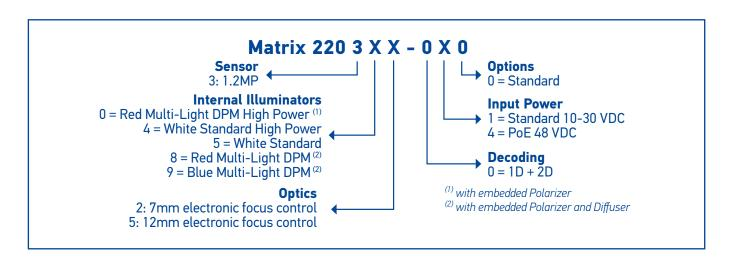
MATRIX 220 - 90° CONNECTORS & ESD/YAG COVER





MODELS

P/N DESCRIPTION		OPTICAL MODELS		ILLUMINATORS				CONNECTORS		
		7 mm	12 mm	STD- WHITE	DPM- RED	DPM- BLUE	STD- WHITE-HP	DPM- RED-HP	M12 17P + ETH	M12 5P + ETH POE
937900000	MATRIX 220 352-010 1.2MP STD-W 7MM	Χ		Χ					X	
937900001	MATRIX 220 355-010 1.2MP STD-W 12MM		X	Χ					Χ	
937900002	MATRIX 220 352-040 1.2MP STD-W 7MM POE	Χ		Χ						Χ
937900003	MATRIX 220 355-040 1.2MP STD-W 12MM POE		X	Χ						Χ
937900004	MATRIX 220 382-010 1.2MP DPM-R 7MM	Χ			X				X	
937900005	MATRIX 220 385-010 1.2MP DPM-R 12MM		Х		X				X	
937900006	MATRIX 220 382-040 1.2MP DPM-R 7MM POE	Χ			Χ					Χ
937900007	MATRIX 220 385-040 1.2MP DPM-R 12MM POE		X		X					Χ
937900008	MATRIX 220 345-010 1.2MP STD-W 12MM HP		X				X		X	
937900009	MATRIX 220 305-010 1.2MP DPM-R 12MM HP		X					Χ	X	
937900010	MATRIX 220 302-010 1.2MP DPM-R 7MM HP	Χ						X	Х	
937900011	MATRIX 220 392-010 1.2MP DPM-B 7MM	Χ				Х			X	
937900012	MATRIX 220 395-010 1.2MP DPM-B 12MM		X			Х			X	
937900013	MATRIX 220 392-040 1.2MP DPM-B 7MM POE	Χ				Х				Х
937900014	MATRIX 220 395-040 1.2MP DPM-B 12MM POE		X			Х				Χ



CONFIGURATION	LEDs ON	LEDs COLOR					
Model: Standard					100		
1	4 (Top + Bottom)	White	Res Control	lo di la	and the		
2	2 (Top)	White		* *			
3	2 (Bottom)	White	PH 100	THE REAL PROPERTY.	100		
	DPM (Red Light)						
1	12 Diffused (Top + Bottom)	Red	-	-	-		
2	6 Diffused (Top)	Red	Control of	Second .	Reason of the last	•	THE REAL PROPERTY.
3	6 Diffused (Bottom)	Red	RACE ES	A DESCRIPTION	A 2	4000	100
4	2 Non Polarized	Red	-				
5	2 Polarized	Red	THE RES	101 (0)	101 (0)	m1 m1	100 100
	DPM (Blue Light)						
1	12 Diffused (Top + Bottom)	Blue				Section 1	The same of the sa
2	6 Diffused (Top)	Blue	-	-			27778
3	6 Diffused (Bottom)	Blue	1	and the	1000		
4	2 Non Polarized	Blue	20, 41	20.00	20.00	10 10	20.00
5	2 Polarized	Blue					
	Model: Standard (High Power)		2 M 10	Cellia	COMPANIES.		
1	8 (Central Chain + Top/Bottom Chain)	White	400	480	100		
2	4 (Central Chain)	White					
3	4 (Top/Bottom Chain)	White	88.85	88.85	20 00		
	Model: DPM (High Power)		Contract of				
1	4 Polarized	Red		-1.18			
2	4 Non Polarized	Red	11 m	11 11			

ACCESSORIES

CATEGORY	PART NUMBER	DESCRIPTION				
	93A050058	M12-IP67 Cable To CBX or QL (1M)				
	93A050059	M12-IP67 Cable To CBX or QL (3M)				
	93A050060	M12-IP67 Cable To CBX or QL (5M)				
	93A050116	M12-IP67 17p Flexible Cable To CBX or QL (1M)*				
	93A050117	M12-IP67 17p Flexible Cable To CBX or QL (3M)*				
	93A050118	M12-IP67 17p Flexible Cable To CBX or QL (5M)*				
O-M	93A050122	M12-IP67 GIGA Ethernet Cable X-Coded (1M)				
Cables	93A050123	M12-IP67 GIGA Ethernet Cable X-Coded (3M)				
	93A050124	M12-IP67 GIGA Ethernet Cable X-Coded (5M)				
	93A050125	M12-IP67 GIGA Ethernet Flexible Cable X-Coded (1M)*				
	93A050126	M12-IP67 GIGA Ethernet Flexible Cable X-Coded (3M)*				
	93A050127	M12-IP67 GIGA Ethernet Flexible Cable X-Coded (5M)*				
	93A050128	Adapter Cable GIGA Ethernet X-Coded M12 to RJ45				
	93A050129	Adapter Cable GIGA Ethernet X-Coded to Ethernet D-Coded				
	93ACC0227	ESD Safe Window Cover M220				
Front covers	93ACC0228	YAG Cut Filter Window Cover M220				
	93ACC0229	ESD Safe YAG Cut Filter Win Cover M220				
Bracket	93ACC0230	BK-22-000 Fixing Bracket M220 Body				

^{*} Suitable for robotic arms applications

