M = 2



Width: 1.75" (44.5 mm) Length: 1.75" (44.5 mm)

Wide Scan Angle



MS-2: At a Glance

- · Scans/second: up to 530
- Read Range: 0.8 to 12.8" (20 to 325 mm)
- USB. RS-232 Interface Options
- Low 5V Power Draw
- IP54 Enclosure



ESP[®] Easy Setup Program: Single-point software provides quick and easy setup and configuration of all Microscan readers.

For more information onthis product, visit www.microscan.com.

Ultra-Compact CCD Reader

The user-friendly MS-2 is a fully packaged CCD reader, offering easy integration and several configurations to meet a variety of needs. Advanced CCD technology is coupled with worldclass algorithms to ensure easy and accurate decoding of small, damaged or poorly printed codes.

High performance and flexibility make the MS-2 the optimal embedded reader for reading difficult codes.

Compact & Lightweight

The 1.75" (44.5 mm) square by 0.85" (21.6 mm) tall reader weighs less than 2 ounces (57 g) for easy mounting onto robotic equipment or into tight spaces.

Performance Indicators

Performance indicators include lluminated reader status LEDs on top of the reader, and an audible "good read" beeper.

Flexible Communication

MS-2 is available in two interface options: USB or RS-232.

Versatility

Low and high density scan angle versions provide versatile configurations for a wide range of applications.

Reading Capabilities

The MS-2 can easily read the most difficult codes, and excels at reading on highly reflective surfaces.

Application Examples

- · Clinical instruments
- ·Bank ATMs
- Parking kiosks
- ·Point-of-sale terminals
- Robotics

MS-2: Available Codes

PDF417

Linear



Stacked

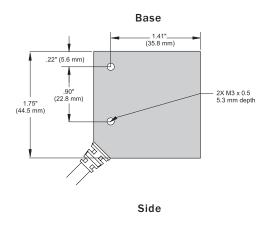


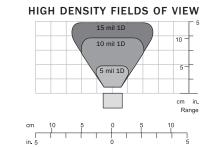


MS-2 CCD Reader Specifications and Options

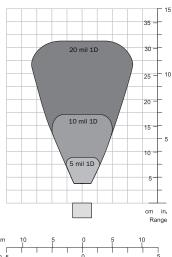
LED Beam

33 (8.4 mm)





LOW DENSITY FIELDS OF VIEW



- 1.75" (44.5 mm) -Note: Nominal dimensions shown. Typical tolerances apply.

MECHANICAL

.85" (21.6 mm)

Height: 0.85" (21.6 mm) Width: 1.75" (44.5 mm) Length: 1.75" (44.5 mm) Weight: 2 oz. (57 g)

DESIGN

Flash Memory Sensor:

CCD linear image sensor Optics: 660 nm visible LED Bright and sharp scan line

SCANNING PERFORMANCE

Scan Rate: Up to 530 per second Decode Rate: Up to 55 per second Min. X Dimension: Down to 3.3 mil (0.084 mm) on Code 39 Depth of Field: 0.8 to 12.8" (20 to 325 mm) Barcode Width: Up to 7" (178 mm) on 20 mil (0.5 mm) resolution code

COMMUNICATION

Interface: RS-232, USB 1.1 (keyboard mode only); Note: Virtual comm. is not supported

Electrical

Power: 5V +/-5%, 300 mV p-p max ripple, 150 mA @ 5 VDC (typ.) Start Up Time: 175 ms

SYMBOLOGIES

UPC (E&A), EAN, Code 39, Code 128, UCC EAN 128, I 2 of 5 (Interleaved, Industrial and Standard), Codabar, Code 93, Plessey, GS1 Databar, PDF417, China Postal Code

ENVIRONMENTAL CHARACTERISTICS

Operating Temperature: -20 to 50° C (-4 to 122° F) Storage Temperature: -30 to 60° C (-22 to 140° F) **Relative Humidity:** 20% to 85% (non-condensing)

Ambient Light: Works in any lighting conditions, from 0 to 70,000 lux Shock: 2000G Vibration: 50G r.m.s

CABLE AND CONNECTOR

Type: 3 ft. cable terminated with 15-pin HD D-sub socket or USB type A connector

PIN ASSIGNMENTS 15-PIN HD D-SUB SOCKET CONNECTOR

Pin _{No.}	Decoded Operation	In/Out
1	VCC	In
2	TXD	Out
3	RXD	In
4	GND	
5	N/C	
6	RTS	Out
7	Beeper	Out
8	N/C	
9	Trigger	In
10	CTS	In
11	USB D (-)	I/0
12	N/C	
13	Chassis GND	
14	USB D (+)	I/0
15	N/C	

CE MARK

Immunity Designed For: EN 55024:98 ITE Immunity Standard **Radiated and Conducted Emissions Designed For:**

EN 55022:98 ITE Disturbances Class B

DISCRETE I/0

Trigger Input: 0.0 - 5.0V (Active low) RS-232 Inputs: +/- 15V **Signal Outputs:** Beeper/USB Drive: 4.7 to 5.0V max (High state—4mA source/4mA sink max) RS-232 Outputs: +/- 5.0V typ.



READ RANGES

Narrow-Bar	Read Range	Scan Width		
HIGH DENSITY				
.005" (0.127 mm)	0.4 to 1.9" (10 to 48 mm)	2.2" (56 mm) @ 1.4" (36 mm)		
.010" (0.254 mm)	0.4 to 3.9" (10 to 99 mm)	4.3" (109 mm) @ 3.0" (76 mm)		
.015" (0.38 mm)	0.4 to 4.9" (10 to 124 mm)	5.0" (127 mm) @ 4.3" (109 mm)		
LOW DENSITY				
.005" (0.127 mm)	1.6 to 3.4" (36 to 84 mm)	2.2" (56 mm) @ 2.8" (71 mm)		
.010" (0.254 mm)	1.6 to 6.8" (36 to 188 mm)	3.9" (99 mm) @ 5.8" (147 mm)		
.020" (0.508 mm)	1.6 to 12.4" (36 to 325 mm)	6.7" (170 mm) @ 10.8" (274 mm)		

OMS CERTIFICATION

www.microscan.com/quality

©2017 Microscan Systems, Inc. SP016L-EN-0217 Read Range and other performance data is determined using high quality Grade A symbols per ISO/IEC 15415 and ISO/IEC 15416 in a 25° C environment. For application-specific Read Range results, testing should be performed with symbols used in the actual application. Microscan Applications Engineering is available to assist with evaluations. Results may vary depending on symbol quality. Warranty-For current warranty information on this product, please visit microscan.com/warranty

