MATRIX 120TM

ODATALOGIC



The Matrix 120 is the smallest ultra-compact industrial 2D imager range in the market to fit any integration space and the smallest compact 2D imager with embedded Ethernet connectivity.

The Matrix 120 is available in different models, including a WVGA sensor for standard applications or a 1.2 MP sensor for high resolution bar codes. Moreover, a wide angle version makes the Matrix 120 the perfect solution for proximity reading.

The Matrix 120 with the red light model is the first stationary industrial scanner in the market able to read Digimarc Barcode for added value decoding applications.

The Matrix 120 features the top industrial grade parts in its class (IP65 and 0-45 $^{\circ}$ C / 32 – 133 $^{\circ}$ F), with ESD safe models for applications in the electronic industry and a glass-free reading window, suitable for the Food and Beverage environment.

Sulfur gas protection allows the use of Matrix 120 in tires applications through rough manufacturing, final finishing and inspection stations.

As part of the full Matrix series, the Matrix 120 leads the market for customer ease of use because of DL.CODE™ configuration software, X-Press™ button and intuitive HMI.

The Matrix 120 is the entry level model of the best-in-class Matrix family of high performance industrial 2D imagers.

The Matrix 120 is the perfect solution when small dimension, simple integration and performance are the key drivers. The Matrix 120 models with shorter output cables (only 100 mm of length) allow an easier integration in OEM machines, making this product ideal for customers belonging to Chemical/Biomedical Industry and Print & Apply applications. Additionally, this imager is perfect for entry level applications in the Factory Automation arena: Electronics, Packaging and Food/Beverage.

HIGHLIGHTS

- Ultra compact dimensions for easy integration
- WVGA 1.2 MP and wide angle models
- Smart user selectable focus for high application flexibility
- Digimarc Barcode reading technology for added value decoding applications
- · Embedded Ethernet connectivity
- · Serial and USB options on the same model
- ESD versions for electronic applications
- Polarized Version for 90° mounting and reflecting surfaces
- Models equipped with shorter output cables (100mm of length) for easier integration in 0EM machines
- Top industrial grade: IP65; operating temperatures: 0-45 °C / 32 133 °F
- DL.CODE software configurator for outstanding ease of setup
- Xpress, Datalogic's 'Green Spot' technology and intuitive HMI for top ease of use

APPLICATION


- Electronics: Track and trace PCB board manufacturing
- Factory Automation: Print & Apply label verification
- Factory Automation: Food & Beverage traceability
- . 0EM: Kiosks: ticketing machine
- Healthcare: Clinical Lab vials identification
- Chemical and biomedical analysis machine


MATRIX 120™

TECHNICAL DATA

OPTICAL FEATURES ELECTRICAL FEATURES					
Sensor	CMOS sensor with Global Shutter/WVGA - 752x480 px	Power Supply Voltage	5-30 VDC;		
	CMOS sensor with Global Shutter/1.2 MP - 1280x960 px up to 57 full-frame/s (WVGA model) , up to 36 full-frame/s	Max Power Consumption	1.6 to 2.4 W		
Frame Rate	(1.2 MP model)	PHYSICAL CHARAC	TERISTICS		
Illumination	White Internal Illuminator	45.4 x 31.1 x 23.5 mm [1.8 x 1.2 x 1 in] (SER+USE			
Focusing System	Manual adjustment in three precalibrated positions (45, 70, 125mm - WVGA; 45, 80, 125mm - 1.2 MP)	Dimensions	model) 45.4 x 48.5 x 23.5 mm [1.8 x 1.9 x 1 in] (SER+ETH model)		
Polarizer filter	Available on dedicated models		Cable Versions: STD 1000mm (39 in), SC 100mm		
Pitch	+/- 35°		(3.9 in) Standard cables		
Tilt	0° - 360°(within vertical FOV)		117g (4.1 oz) with cable (SER+USB model) - 200g		
DECODING CAPABIL	LITY	Weight	(7.1 oz) with cable (SER+ETH model)		
	Omnidirectional reading on any of the following codes: 1D Codes: all standard 1 dimensional symbologies		Short Cables 96 g (3.4 oz) with cable (SER+USB model) - 145 g (5.1 oz) with cable (SER+ETH model)		
Readable Symbologies	2D Codes: Data Matrix, QR Code, Micro QR, Maxicode, Aztec, Dot Code	Case Material	Aluminum		
	Postal Codes: Royal Mail, Japan Post, Planet, Postnet	ENVIRONMENTAL	EATURES		
	and many more Digimarc Barcode: DWCODE™	Humidity	90% non condensing		
Danding annability	Omnidirectional on any code type Multilabel / multicode reading	Protection Class EN60529	IP65		
Reading capability		Operating Temperature	0-45 °C / 32 – 113 °F		
Code Quality Metrics	1D CQ Standard: ISO/IEC 15416 2D CQ Standard: ISO/IEC 16022/18004, ISO/IEC 29158 (AIM-DPM), ISO/IEC 15415	Storage Temperature	-20 to 70 °C (-4 to 158 °F)		
		Sulfur gas resistance	Available for all the models according to ISO EN 60068-2-43		
COMMUNICATIONS	Ethernet 10/100 Mbit/s: TCP/IP, UDP, FTP and Fieldbus	ESD Safe	SD Safe Available on dedicated models		
Embedded comunication interfaces	PROFINET IO, Ethernet IP, Modbus TCP	SAFETY & REGULA	TORY		
INPUTS AND OUTPU	Serial RS232/RS422FD up to 115.2 Kbit/s	Agency approvals	The product meets necessary safety and regulatory approvals for its intended use.		
Digital Inputs	Ethernet 10/100 Mbit/s: TCP/IP, UDP, FTP and Fieldbus	Environmental compliance	Complies to EU RoHS		
лунан транs	PROFINET IO, Ethernet IP, Modbus TCP		EN61000-6-2 Electromagnetic Immunity;		
Digital Outputs	Serial RS232/RS422FD up to 115.2 Kbit/s	Regulatory	EN61000-6-4 Electromagnetic Emissions Class A; FCC part 15 for Class A digital device; CSA listed product for Canada and U.S.; CE; KC; EAC		
USER INTERFACE A	ND PROGRAMMING				
Operating Mode	Continuous, One Shot, Phase mode	Laser Safety	Class 1M Laser Product as per IEC 60825-1 Complies with CDRH Requirements		
Aiming System	Laser indicator	LED Safety	LED Safety Exempt Risk Group as per EN 62471		
	Green spot X-PRESS™ Human Machine Interface	WARRANTY			
User Interface	Beeper X-PRESS™ Push Button 6 LEDs (Power; Ready, Good, Trigger, Com, Status, Ethernet Network)	Warranty	2-Year Factory Warranty		
Device Programming	DL.CODE™ Windows-based software (programming via Ethernet or Serial Interface) with Javascript output formatter Serial Host Mode programming X-PRESS™ Human Machine Interface				

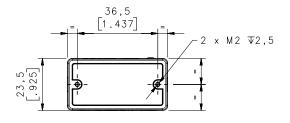


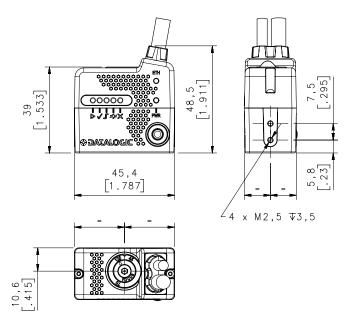




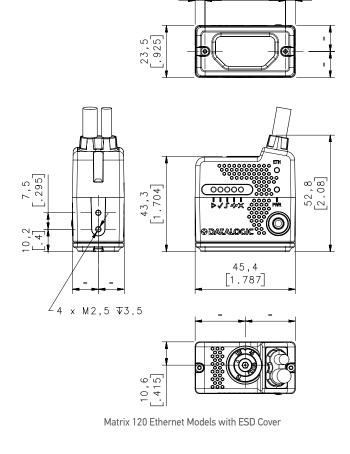
Pharma Electronics Food & Beverage

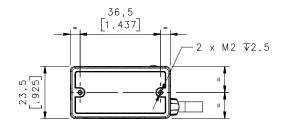
DIMENSIONS

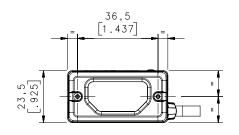




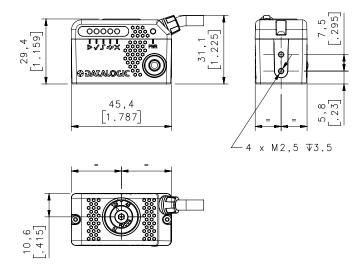
Matrix 120 Ethernet Models



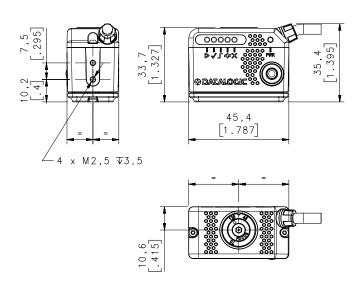




36,5 [1.437]







Matrix 120 USB Models with ESD Cover

MODELS

CODE	DESCRIPTION	SENSOR	CONNECTIVITY	TYPE
937800000	MATRIX 120 210-000 WVGA SER+USB STD	WVGA	SER+USB	STD
937800001	MATRIX 120 210-010 WVGA SER+ETH STD	WVGA	SER+ETH	STD
937800002	MATRIX 120 210-001 WVGA SER+USB ESD	WVGA	SER+USB	ESD
937800003	MATRIX 120 210-011 WVGA SER+ETH ESD	WVGA	SER+ETH	ESD
937800004	MATRIX 120 310-001 1.2MP SER+USB ESD	1.2MP	SER+USB	ESD
937800005	MATRIX 120 310-011 1.2MP SER+ETH ESD	1.2MP	SER+ETH	ESD
937800006	MATRIX 120 210-100 WVGA SER+USB 1D	WVGA	SER+USB	STD 1D
937800007	MATRIX 120 210-110 WVGA SER+ETH 1D	WVGA	SER+ETH	STD 1D
937800008	MATRIX 120 311-000 1.2MP SER+USB WA	1.2MP	SER+USB	WA
937800009	MATRIX 120 311-010 1.2MP SER+ETH WA	1.2MP	SER+ETH	WA
937800010	MATRIX 120 311-100 1.2MP SER+USB WA 1D	1.2MP	SER+USB	WA 1D
937800011	MATRIX 120 311-110 1.2MP SER+ETH WA 1D	1.2MP	SER+ETH	WA 1D
937800014	MATRIX 120 311-005 1.2 SER+USB WA PLZR	1.2MP	SER+USB	WA+PLZ
937800015	MATRIX 120 311-015 1.2 SER+ETH WA PLZR	1.2MP	SER+ETH	WA+PLZ
937800045	MATRIX 120 310-01A 1.2MP SER+ETH	1.2MP	SER+ETH	Digimarc
937800052	MATRIX 120 210-050 WVGA SER+USB STD SC	WVGA	SER+USB	STD SC
937800053	MATRIX 120 210-060 WVGA SER+ETH STD SC	WVGA	SER+ETH	STD SC
937800054	MATRIX 120 311-050 1.2MP SER+USB WA SC	1.2MP	SER+USB	WA SC
937800055	MATRIX 120 311-060 1.2MP SER+ETH WA SC	1.2MP	SER+ETH	WA SC
937800056	MATRIX 120 311-055 1.2 SER+USB WA PLZ SC	1.2MP	SER+USB	WA+PLZ+SC
937800057	MATRIX 120 311-065 1.2 SER+ETH WA PLZ SC	1.2MP	SER+ETH	WA+PLZ+SC

Legenda:

Digimarc

Only linear code ESD safe version Wide Angle Optics Polarizer Version Short pig tail cable 100mm 1 D ESD WA PLZ SC

Digimarc Version

ACCESSORIES

CODE	DESCRIPTION
93A050099	CAB-1011 M120 M12 Main To CBX (1M)
93A050100	CAB-1021 M120 M12 Main To USB (1M)
93A050108	CAB-1051 M120 M12 Main To USB + I/0 (1M)
93A050103	CAB-1001 M120 M12-M12 Main Extension (1M)
93A050104	CAB-1002 M120 M12-M12 Main Extension (2M)
93A050105	CAB-1005 M120 M12-M12 Main Extension (5M)
93A051346	CAB-ETH-M01 M12-IP67 Ethernet Cable (1M)
93A051347	CAB-ETH-M03 M12-IP67 Ethernet Cable (3M)
93A051348	CAB-ETH-M05 M12-IP67 Ethernet Cable (5M)
93A050057	CBL-1534.02 Adapter Cable Ethernet M12 to female RJ45

CABLES

CODE	DESCRIPTION
93A050099	CAB-1011 - M120 M12 Main To CBX (1M)
93A050100	CAB-1021 - M120 M12 MAIN TO USB 1M
93A050108	CAB-1051 - M120 M12 MAIN USB AND I/O 1M
93A050103	CAB-1001 - M120 M12 MAIN EXTENS 1M
93A050104	CAB-1002 - M120 M12 MAIN EXTENS 2M
93A050105	CAB-1005 - M120 M12 MAIN EXTENS 5M
93A051346	CAB-ETH-M01 M12-IP67 ETHERNET CAB. (1M)
93A051347	CAB-ETH-M03 M12-IP67 ETHERNET CAB. (3M)
93A051348	CAB-ETH-M05 M12-IP67 ETHERNET CAB. (5M)
93A050057	CBL-1534-0.2 ADAPT. CABLE ETH M12-T0-RJ4

DATALOGIC PRODUCT OFFERING



Sensors Hand Held scanners



Mobile Computers



Laser Marking Systems



Safety Laser Scanner



Vision Systems



Stationary Industrial Scanners



Safety Light Curtains

Rev. 04, 12/2020